










canyon city BG

Western Stone captures the unique features of the real stone through a sophisticated technology, adding high quality characteristics in hardness and resistance to abrasion and all types of wear.











gold rush GI

The expressive potential of porcelain has been increased through the use of different textures and veining that underscore the uniqueness and different look of this product. Western Stone brings a soft and warm atmosphere in all spaces of your home allowing a perfect application that easily matches every architectural or design style.









yukon trail NO

An unusual, charming and intimate look is the background on which you can play with classic or modern furniture. The different sizes of the product can be combined in creative patterns on floors and walls, choosing among four beautiful colors.












klondike RS

The enjoyment of a warm, bright color as a base component of contemporary architectural projects. Combining different layer patterns of a strong and beautiful surface with forms, structures and furniture results in powerful spaces.



WESTERN STONE GLAZED PORCELAIN STONEWARE

20"x20" 13"x13" 6^{1/2}" x6^{1/2}"



PEI

A392 Canyon City BG 20" x20" A397 Canyon City BG 13" x13" A402 Canyon City BG 612" x612"



A393 Yukon Trail NO 20"x20" A398 Yukon Trail NO 13"x13" A403 Yukon Trail NO 61/2" x61/2"





A394 Gold Rush GI 20" x20" A399 Gold Rush GI 13"x13" A404 Gold Rush GI 612"x612"



AF2S Klondike RS 20" x20" AF2R Klondike RS 13"x13" AF2Q Klondike RS 612"x612"

SINGLE BULLNOSE



AE33 Canyon City BG SBN AE34 Yukon Trail NO SBN AE35 Gold Rush GI SBN AF2T Klondike RS SBN 3"x13"



AE3K Canyon City BG Mosaic - Square 2" x2" 13" x13"




AE3N Yukon Trail NO Mosaic - Square 2"x2" 13"x13"



AE3M Gold Rush GI Mosaic - Square 2" x2" 13" x13"



AF2U Klondike RS Mosaic - Square 2"x2" 13"x13"



Cut, tumbled and mesh mounted mosaics.

TRIMS



AF4C Canyon City BG V-Cap AF4F Yukon Trail NO V-Cap AF4D Gold Rush GI V-Cap AF4E Klondike RS V-Cap 2¹⁴" x6¹²"



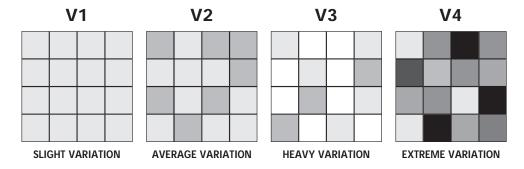
AF4G Canyon City BG V-Cap Corner AF4K Yukon Trail NO V-Cap Corner AF4H Gold Rush GI V-Cap Corner AF4J Klondike RS V-Cap Corner 3/4" x2"4"

Shade variations

The color and shade of all tiles vary to some degree. This variance can be from piece to piece and can also occur from production run to production run.

The Ceramic Tile Distributor Association (CTDA), in cooperation with tile manufacturers and distributors, has put together helpful literature entitled the CTDA Color Shade Variation Guide. This guide rates ceramic tile on a four-point scale and ranges from V1 through V4.

Instituting the CTDA's color shade variation guidelines you will reduce customer complaints and sell the unique and individual beauty of each ceramic tile.



V1 Slight Shade Variation

The range of color and/ or finish within the same shade is relatively uniform from tile to tile.

V2 Average Shade Variation

The range of color and/ or finish within the same shade is moderately noticeable from tile to tile.

V3 Heavy Shade Variation

The range of color and/ or finish within the same shade is distinctly different from tile to tile.

V4 Extreme Shade Variation

The range of color and/ or finish within the same shade is extensively random from tile to tile.

SHADE VARIATION AND APPLICATIONS									
V4		Residential	Commercial	Industrial					
	Floor	•	•						
EXTREME VARIATION	Wall	•	•						
	Countertop	•	•						
	Pool	•	•						

Water, oil, grease, or other fluids create slippery conditions. Floors with exposure to these conditions require extra caution in product selection and proper maintenance.

Care & Maintenance

Western Stone is a stain-resistant porcelain tile. Routine maintenance will keep your tile looking new for years to come.

Ragno USA's products are typically easy to install and maintain using the following general guidelines:

- Choose tile from same dye lot and caliber whenever possible
- Select tile alternately from several boxes and rotate when installing
- Follow industry-accepted installation practices as detailed by Tile Council of America "Handbook for Ceramic Tile Installation" or those recommended by the Ceramic Tile Institute of America
- Remove all grout residue promptly after application; neither acid cleaning nor sealing is recommended
- Clean regularly with clear water and/or a neutral (soapless) cleaner, wipe dry to lessen slippery conditions

TECHNICAL SPECIFICATIONS								
DESCRIPTION		RESULT	ASTM#					
Water Absorption		≤ 0.50%	C373					
PEI Rating		4	C1027					
MOHS (Scratch Resistance)		7	MOHS Scale					
Frost Resistant		Resistant	C1026					
C.O.F. Wet		0.60 ≤ COF < 0.70	C1028					
C.O.F. Dry		0.70 ≤ COF < 0.80	C1028					
Breaking Strength	6 ^{1/2} " x6 ^{1/2} "	≥ 540 lbs. (246 kg)	C648					
	13"x13"	≥ 540 lbs. (246 kg)	C648					
	20" x20"	≥ 640 lbs. (291 kg)	C648					
Chemical Resistance	ACID	Very good	C650					
	BASE	Very good	C650					

PACKAGING										
	SIZE	THICKNESS -	BOX			PALLET				
			PCS	SQ FT	LBS	BOXES	SQ FT	LBS		
Floor Tile	20" x20"	7/16"	06	16.15	73.00	24	387.60	1752.00		
Floor Tile	13" x13"	6/16"	09	10.74	47.00	56	601.44	2632.00		
Floor Tile	6 ^{1/2} " x 6 ^{1/2} "	6/16"	32	9.38	42.00	51	478.38	2142.00		
Mosaic - 2"x2" Square	13" x13"	Compatible	10		39.00					
V-Cap	2 ^{1/4} " x6 ^{1/2} "	Compatible	10		3.00					
V-Cap Corner	3/4" x2 ^{1/4} "	Compatible	04		1.00					
Single Bullnose	3"x13"	Compatible	30		31.00					







0.6 C.O.F. (Wet)















